

CORION MULTI-STRATEGY FR RETAIL HEDGE FUND

MINIMUM DISCLOSURE DOCUMENT (MDD)

JANUARY 2025 | CLASS B



Investment Objective and Strategy

The fund will have maximum flexibility to invest in a wide range of investments including, but not limited to, listed and unlisted equities, scrip loans, options, warrants, convertible debt securities, preference shares, futures, ETFs and derivatives. The fund's investment strategies will be focused on South African markets but may be supplemented by foreign investments. Benchmark is a composite of 50% JSE All Share Index and 50% Short-Term Fixed Interest Composite Index.

Investor

The Fund is appropriate for investors who aim to maximise capital accumulation over a medium term time horizon and whom understand the risks and exposures of a hedge fund. The investor must be willing to tolerate a higher volatility of returns. The Fund is not compliant with Regulation 28 of the Pension Funds Act.



The risk category shown is not guaranteed and may change over time. The lowest category does not mean the portfolio is risk fee. There may be other special areas of risk relating to the portfolio, including liquidity, credit, market, settlement, political, tax, foreign exchange and other legal or regulatory risks.

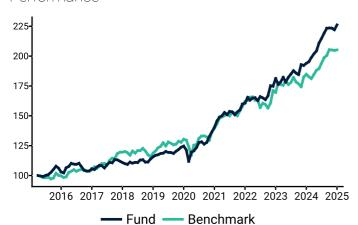
Risk

Details

Classification	Retail Hedge Fund - SA - Multi Strategy Hedge Fund
JSE Code (ISIN)	CMFCLB (ZAE000339701)
Class Inception Date	23 September 2024

NAV Per Unit (Units)	179.825 (1198562.88)
Portfolio Size	R 214.9 Million
Fund (CISCA) Inception Date	01 May 2015 (01 April 2017)

Performance**



Annualised Volatility 6.6% 7.2% Highest Annual Return 33.0% 27.5% Lowest Annual Return -4.7% -6.0%

-10.2%

-10.3%

Returns	One Month	Three Months	Six Months	Year to Date	One Year	Three Years	Five Years	Since Inception
Fund	1.9%	1.2%	5.2%	1.9%	16.6%	12.1%	12.7%	8.8%
Benchmark	1.5%	1.5%	4.9%	1.5%	13.9%	8.5%	10.0%	7.8%
CPI + 5%	0.5%	1.2%	3.1%	0.5%	8.2%	10.4%	10.1%	10.1%

Returns are annualised for periods longer than one year. *Historic performance prior to March 2016 reflect returns achieved prior to the fund having been transitioned under the Collective Investment Schemes Control Act 45 of 2002. Effective 23 September 2024, Corion Prime Multi Strategy Qualified Hedge Fund amalgamated into the Corion Multi Strategy FR Retail Hedge Fund. The above information refers to past performance, which is no indication of future performance. For important additional information regarding the historical performance achieved by the portfolio prior to regulation, as well as additional disclosures regarding the performance published in this document and the impact of fees on investment returns, please refer to the MDD or available on request.Performance before the class launch date reflects the current C class, adjusted for fees.



Max Drawdown







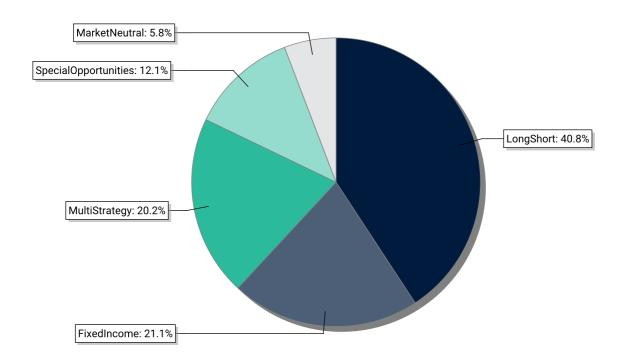
CORION MULTI-STRATEGY FR RETAIL HEDGE FUND

MINIMUM DISCLOSURE DOCUMENT (MDD)

JANUARY 2025 | CLASS B



Allocations



Strategy Allocation Changes

	Commodities	Fixed Income	Long Short	Market Neutral	Multi-Strategy	Special Opportunites	Cash
3 Months Ago	0.0%	21.6%	40.2%	8.5%	20.4%	9.4%	0.0%
Current	0.0%	21.1%	40.8%	5.8%	20.2%	12.1%	0.0%
Move	0.0%	-0.5%	0.6%	-2.7%	-0.2%	2.7%	0.0%

Portfolio Managers



Anthony Hall Portfolio Manager BCom, CA(SA), CFA

Anthony has over 20 years investment experience and has worked for both local and multinational institutions. Anthony started his investment career in risk and quantitative divisions and then moved into portfolio management, focusing on equity centric funds.



David Bacher
Director
BCom, PDM

Before joining Corion in 2008, David was the founding and investment director of Caveo Fund Solutions. Prior to this, David was a research manager and portfolio manager at South Africa's biggest multimanager firm. David has completed all the exams of the CFA program.










CORION MULTI-STRATEGY FR RETAIL HEDGE FUND

MINIMUM DISCLOSURE DOCUMENT (MDD)

JANUARY 2025 | CLASS B



Decoding the Month



Distributions

Dates	Distributions are in 30 June and 31 December.
Detail	0.539 rpu (Dec 2024)

Total Investment Charge (incl. VAT)

Total investment charge is not avaialable as share class is shorter than one year. The TER, TC and TIC, is the percentage of the net asset value of the class of the Financial Product incurred as costs relating to the investment of the Financial Product. It should be noted that a TIC is the sum of two calculated ratios (TER+TC).

Investment Manager

Corion Capital is the appointed investment manager and has been responsible for multi strategy portfolios since 2001. Corion is driven by the desire to simplify the world of investing by devolping agile solutions and keeping our partners engaged about their investments.

Management Company

FundRock Management Company (RF) (Pty) Ltd Registration No: 2013/096377/07 Pier Place, Heerengracht Street, Foreshore, Cape Town, South Africa T: +27 21 202 8282



Trustee

FirstRand Ltd, Johannesburg (acting through its RMB Custody and Trustee Services Division) T: +27 87 736 1732

GLOASSARY

Net Asset Value: the total market value of all assets in a portfolio including any income accruals and less and deductible expenses such as audit fees, brokerage and service fees. Annualised Return: The weighted average compound growth rate over the performance period measured. Highest and Lowest Return: The highest and lowest rolling 12 month performance of the portfolio since inception.

TOTAL EXPENSE RATIO

A higher TER does not necessarily imply a poor return, nor does a low TER imply a good return. The current TER may not necessarily be an accurate indication of future TER's. Transaction Costs are a necessary cost in administering the financial product and impacts financial product returns. It should not be considered in isolation as returns may be impacted by many other factors over time including market returns, the type of financial product, the investment decisions of the investment manager and the TER. The TER and transaction cost calculations are based on a 1 year rolling period. Fee calculations are based upon their most recent published figures, being the date of this report.

MANDATORY DISCLOSURES

Collective Investment Schemes are generally medium to long-term investments. The value of participatory interests (units) may go down as well as up. Past performance is not necessarily a guide to future performance. Collective investments are traded at ruling prices and can engage in scrip lending and borrowing. A schedule of fees, charges, minimum fees, and maximum commissions is available on request from the manager, as well as a detailed description of how the fees are calculated and applied. The manager does not provide any guarantee in respect to the capital or the return of the portfolio. Portfolios may be closed to new investors in order to manage it more efficiently in accordance with its mandate. Prices are published daily on our website. Additional information, including key investor information documents, minimum disclosure documents, as well as other information relating to the portfolio, including the basis on which the manager undertakes to repurchase participatory interests offered to it, and the basis on which selling and repurchase prices will be calculated, is available, free of charge, on request from the manager. The value of an investment is dependent on numerous factors which may include, but not limited to, share price fluctuations, interest and exchange rates and other economic factors. Where funds are invested in off-shore assets, performance is further affected by uncertainties such as potential constraints on liquidity and the repatriation of funds, macroeconomic risks, political risks, foreign exchange risks, tax risks, settlement risks and potential limitations on the availability of market information. The Manager ensures fair treatment of investors by not offering preferential fee or liquidity terms to any investor within the same strategy. FundRock Management Company (RF) (Pty) Ltd ("the Manager") is registered and approved in terms of the Collective Investment Schemes Control Act 45 of 2002. Corion Capital (Pty) Ltd ("FSP No 44523) is authorised under the FAIS Act to provide dis

Issue Date: 2025-02-18





